

Become Certified in

Business Analytics

with specialization in

PowerBl and Pentaho

Start Working on projects from day 0



Career Paths as a Business Analytics Expert

Data Analyst:

Data analysts collect, process, and analyze data to help organizations make informed decisions. They work with various data analysis tools and techniques to extract insights from data.

Salary Range:

Fresher: 4.5 LPA - 6.5 LPA | 2-5 Years Experience: 7 LPA - 10 LPA

Business Intelligence Analyst

Business intelligence analysts focus on analyzing complex data sets to identify trends, patterns, and opportunities that can guide strategic business decisions.

Salary Range:

Fresher: 5 LPA - 7 LPA | 2-5 Years Experience: 7.5 LPA - 11 LPA

Data Scientist:

Data scientists utilize advanced statistical and machine learning techniques to extract insights from large datasets.

Salary Range:

Fresher: 6 LPA – 8 LPA | 2-5 Years Experience: 9 LPA – 15 LPA

Data Engineer:

Data engineers design, construct, and maintain the systems and architecture necessary for data generation, storage, and analysis.

Salary Range:

Fresher: 5.5 LPA – 7.5 LPA | 2-5 Years Experience: 8 LPA – 12 LPA

Business Analytics Manager/Director:

Business analytics managers or directors oversee the analytics team and are responsible for developing and implementing the organization's analytics strategy.

Salary Range:

Fresher: 6 LPA – 9 LPA | 2-5 Years Experience: 10 LPA – 18 LPA

Companies hiring

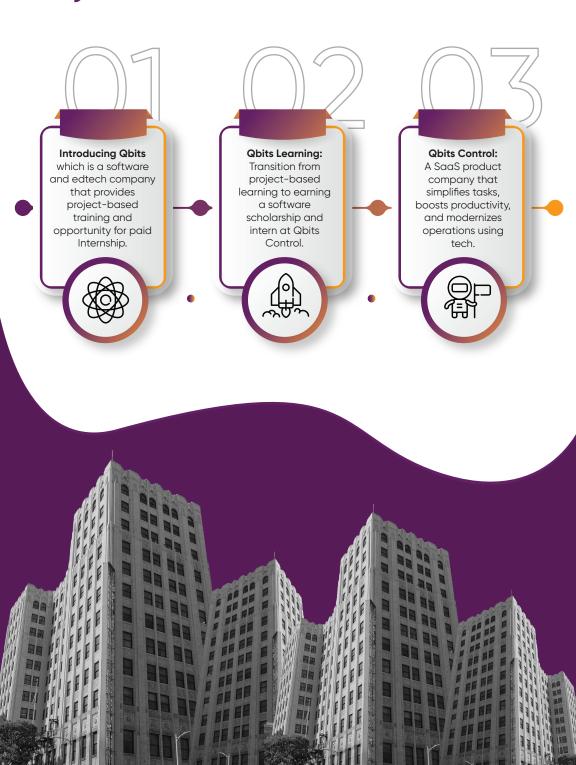
accenture

Flipkart 🙀



Deloitte.

Why Choose Us?



Product Roadmap



Phase 1 Qlearn

- Project Training from Day 0
- Project Completion Certificate
- Internship Completion Certificate



Phase 2 Qscholar

- Get Qbits Goodies
- · Work with agile team
- Earn rupees 1000/- as stipend.



Phase 3 QApprenticeship

- Receive offer letter from Qbits Control
- Work as a Intern in Qbits Control
- Earn stipend ranging from 5k-15k

Learning Path Details

Phase 0: Prerequisites

Project: Designing a Database for an

E-commerce Website

Module 1:

Structured Query Language (SQL)

Module 2:

Advanced SQL Techniques and Windows Functions

Module 3:

SQL Server Management



Phase 1: QLearn (3 Months)

Month 1:

Project: Financial Data Cleansing and Analysis utilizing Excel and VBA.

Module 1:

Microsoft Excel Fundamentals

Module 2:

Advanced Excel Functions

Module 3:

Excel Visual Basic for Applications (VBA)



Month 2:

Project Title:

Project: PowerBI Implementation for


Data Visualization.

Module 1:

PowerBI Essentials

Module 2:

Python for Data Analysis



Month 3:

Project Title:

Development of an Interactive Dashboard. Project Objectives and Outcomes:

Module 1:


Data Analysis Expressions (DAX)

Module 2:

Dashboard Design Principles

Module 3:

Pentaho and Informatica Integration



Phase 2:-Qscholar (1 Month) Key Features

- Work in an Agile Team
- Get Qbits Welcome Kit
- Work on Live Projects
- Pitch your Projects Idea
- Collaborate in Agile Team
- Project Manager Guidance
- Earn 1K Stipend
- Get Internship opportunity From Qbits Control


Phase 3:-Q-Apprentice (2 Months) Key Features

- Work as Intern in Qbits Control.
- Earn up to 15k Stipend
- Opportunity to get PPO From Qbits



Tools:

- MySQL
- SQL Server
- Excel
- VBA
- PowerBI
- Python
- DAX
- Pentaho
- Informatica



Instructors Details: Yogesh Kumar

Senior Analyst

5+ Yrs of Industry Experience



PowerBI Expert | Oracle Certified Business Analyst | SQL | Python | Advance Excel | Data Analysis | Jira

Contact Us:

support@qbitslearning.com +91 9902327634 qbitslearning.com